

August at the Farmer's Market is just wonderful! All the fruits and veggies look so yummy! Choose a fruit or vegetable print and a leafy green print to stitch up this one.


Cutting *White solid or white on white print:* Cut 4 (3-1/2") squares.

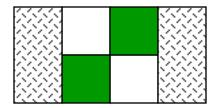
Medium green print: Cut 4 (3-1/2") squares.

Any fruit or vegetable print: strawberries, melons, tomatoes, mushrooms, oranges, etc. Cut $4 (3-1/2 \times 6-1/2")$ rectangles.

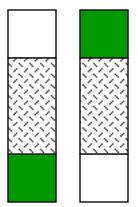
Assembly

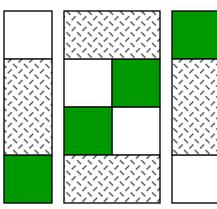
1. Sew center 4 squares together. Press to green squares. Sew center unit to rectangles. Press to rectangles.





2. Sew squares to rectangles. Press to rectangles. Join units to make the block. Block should measure 12-1/2".





Bring your block to the August CQG meeting. Please contact Marty Frolli with any questions.